AHPRA Performance Report

South Australia

July-September 2018

AHPRA

borginal and forres strait lander health practice ihinese medicine lihiropractic entral lealical lealical ecilical radiation practice ursing and Midwifery Occupational therap Optometry Osteopathy Pharmacy Physiotherapy Podiatry Psychology

Australian Health Practitioner Regulation Agency

Contents

Contents	2
Introduction	3
Registration management	4
Registrants	4
Applications for registration	5
Notifications management	6
Volume of notifications	7
Interim actions	8
Acceptance	10
Assessment	12
Investigation	14
Health assessment	16
Performance assessment	18
Panel hearing	20
Tribunal hearing	22
Statutory offence management	23
Monitoring and compliance management	25

Introduction

The Australian Health Practitioner Regulation Agency (AHPRA) works with the National Boards of 14 health professions to protect the public by regulating health practitioners efficiently and effectively in the public interest to facilitate access to safer healthcare. We believe in the importance of reporting regularly on our performance. This aims to provide clear information about what we do and how well we do it and to help us to continue to improve our services. Further information about our work is available at www.ahpra.gov.au.

What does this report cover?

This quarterly performance report summarises data for each state and territory over a three month period. It covers our main areas of activity – managing registration, managing notifications and offences against the National Law, and monitoring health practitioners and students with restrictions on their registration. Wherever possible, data for each state or territory are shown as a percentage of national activity.

The report is divided into sections. Section One covers data on registration management. Section Two covers data on notifications management. Section Three covers data on statutory offences. Section Four covers data on monitoring of practitioners with restrictions in their registration.

Data for each state and territory are reported in terms of the principal place of practice of a registered health practitioner. Each registered health practitioner must nominate a principal place of practice. This appears on the national register.

As this is a report of the performance of AHPRA and the National Boards, national activity data for notifications does not include matters managed in NSW. Notifications arising in NSW are managed by the relevant Health Professional Council and the Health Care Complaints Commission. All national notifications data in this report excludes matters managed in NSW.

From 1 July 2014, all complaints about Queensland health practitioners are made to Office of the Health Ombudsman. The Health Ombudsman takes responsibility for certain complaints, including serious complaints relating to the health, conduct and performance of health practitioners, The Health Ombudsman determines which complaints go to AHPRA and the National Boards after assessing their severity. This report only includes data about matters which have been referred by the Health Ombudsman. It does not include data about matters managed by the Office of the Health Ombudsman in Queensland.

How to use this report

The data presented in this report can be used to compare data reported within each state and territory to national activity. It can provide data for research and enable triangulation with other data sources.

AHPRA's reporting of its activity and performance is evolving. We welcome any feedback about our performance and our reporting approach. Your contribution can help ensure the continued value of our future reports. You can provide feedback by email: <u>reportingfeedback@ahpra.gov.au</u>.

Registration management

Practitioners in 14 health professions are registered by AHPRA across Australia. Information about the registration status of registered health practitioners is available through the online register at http://www.ahpra.gov.au/Registered health practitioners is available through the online register at http://www.ahpra.gov.au/Registered health practitioners is available through the online register at http://www.ahpra.gov.au/Registers-of-Practitioners.aspx.

Registration is not conferred automatically – people must apply for registration and renew it each year. The requirements of registration vary between professions, but in general health practitioners must hold appropriate qualifications, be of good character, practise to certain standards, hold appropriate insurance and undertake continuing professional development.

Registration is conferred by the National Board of each health profession (see Table 1 for list of health professions). The National Boards are supported by AHPRA in their work to set professional standards and protect public safety.

AHPRA maintains a free online register of all registered health practitioners at <u>www.ahpra.gov.au</u>.

Registrants

The number of health professionals registered at the end of the latest quarter is shown in Table 1.

Table 1: Total number of registrants, by profession

Profession	ACT	NSW	NT	QLD	SA	TAS	VIC	WA	No PPP	National (incl NSW)
Aboriginal and Torres Strait Islander Health Practitioner	3	130	224	117	50	3	21	124		672
Chinese Medicine Practitioner	67	1,997	12	886	186	36	1,317	264	132	4,897
Chiropractor	70	1,815	27	864	370	52	1,416	645	166	5,425
Dental Practitioner	420	6,991	166	4,618	1,894	388	5,381	2,689	618	23,165
Medical Practitioner	2,156	35,370	1,364	23,217	8,313	2,444	28,412	11,591	3,199	116,066
Medical Radiation Practitioner	274	5,423	115	3,338	1,238	329	3,957	1,360	292	16,326
Midwife	170	1,184	84	1,063	632	30	1,361	428	189	5,141
Nurse	5,818	98,861	4,018	73,446	30,942	8,716	96,501	35,950	10,084	364,336
Nurse and Midwife	504	7,626	482	5,587	1,816	609	7,325	2,804	292	27,045
Occupational Therapist	380	5,919	183	4,098	1,636	314	5,344	2,967	313	21,154
Optometrist	87	1,869	33	1,100	320	101	1,496	427	162	5,595
Osteopath	38	581	3	212	36	46	1,360	64	48	2,388
Pharmacist	591	9,468	254	6,192	2,213	750	7,880	3,270	594	31,212
Physiotherapist	662	9,365	182	6,108	2,501	491	7,909	3,760	1,240	32,218
Podiatrist	66	1,453	25	884	453	110	1,657	459	61	5,168
Psychologist	965	12,004	234	6,576	1,784	630	10,009	3,806	584	36,592
Total	12,271	200,056	7,406	138,306	54,384	15,049	181,346	70,608	17,974	697,400

Note:

Registered health practitioners must nominate their principal place of practice in Australia, known as their PPP. This information appears in the online register. Practitioners who do not have a PPP have typically maintained their registration in Australia but are not currently in Australia.

Applications for registration

People who are becoming registered for the first time in Australia, or those who are re-registering after a period of absence, must make an application for registration and demonstrate that they meet the requirements. AHPRA is able to approve registration on behalf of the National Boards if the applications are straightforward.

If the applications are complex, they go to the appropriate National Board delegate for consideration.

Table 2 shows the number of new applications for registration finalised in the latest quarter, by profession.

There are a number of possible outcomes for a health practitioner applying for registration. While the majority of applicants have their applications approved, some applications are refused because the required standards are not met. Applicants can be registered, but in a type of registration different to that which they applied for. They can also have their application approved with conditions – for example, some practitioners will be required to practise under supervision for an initial period. In some cases, applicants withdraw their application.

Table 3 shows the outcome of new applications finalised in the latest quarter.

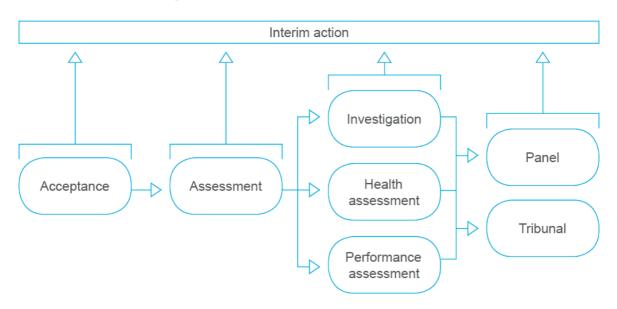
Table 2: Applications for registrationfinalised, by profession

Profession	SA	National (incl NSW)	% of national
Aboriginal and Torres Strait Islander Health Practitioner	4	51	8%
Chinese Medicine Practitioner	3	85	4%
Chiropractor	1	24	4%
Dental Practitioner	12	136	9%
Medical Practitioner	251	2,879	9%
Medical Radiation Practitioner	5	121	4%
Midwife	18	307	6%
Nurse	417	7,564	6%
Occupational Therapist	10	245	4%
Optometrist	6	78	8%
Osteopath		12	0%
Paramedicine	1	17	6%
Pharmacist	16	275	6%
Physiotherapist	19	352	5%
Podiatrist	3	26	12%
Psychologist	29	723	4%
Yet to be coded*		0	
Total	795	12,895	6%

Table 3: Applications for registrationfinalised, by outcome

Outcome	SA	National (incl NSW)	% of national
Register	700	10,706	7%
Register with conditions	28	357	8%
Register in a type other than applied for	1	23	4%
Register in a type other than applied for with conditions	3	17	18%
Refuse application	9	877	1%
Withdrawn	51	870	6%
Other	3	45	7%
Total	795	12,895	6%

Notifications management



Anyone can make a complaint about a registered health practitioner's <u>health, performance or conduct</u>. This is called a 'notification' because AHPRA and the National Boards are 'notified' about concerns or complaints. Queensland is an exception – it uses the term 'complaint'. Notifications are made to AHPRA, which manages them to a certain point on behalf of the National Boards.

Once a notification has been received we need to decide whether we can accept it. In order for us to be able to accept the notification, it must relate to a health practitioner or student registered by the Board and relate to a matter that is a ground for a notification. In consultation with the health complaints entity, we will also consider whether it could also be made to a health complaints entity. A list of the health complaints entities in each state and territory is outlined later in the report in Table 10.

When accepting a notification and in every other step of our processes, we consider whether there is a serious risk to the public that requires us to take interim action to protect the public. (This is known as immediate action in the National Law).

If the notification is found to be a matter that AHPRA and National Boards could deal with, we assess it and decide what we should do with it. Assessment can lead to a range of actions, including:

- a decision to take no further action
- a decision to caution the practitioner
- a decision to accept an undertaking from the practitioner
- a decision to impose conditions on the practitioner's registration
- a decision to pass the notification to a health complaints entity.

The assessment can also result in a decision to take further actions, such as:

- further investigation of the matter
- a health assessment
- a performance assessment
- a referral to a panel
- a referral to a tribunal.

Volume of notifications

Table 4 shows the number of notifications received in the latest quarter, by profession.

Table 5 shows the number of notifications closed in the latest quarter, by profession.

Table 4: Notifications received, by profession

Profession	SA	National	% of national
Aboriginal and Torres Strait Islander Health Practitioner	1	2	50%
Chinese Medicine Practitioner	2	12	17%
Chiropractor	1	17	6%
Dental Practitioner	15	162	9%
Medical Practitioner	125	1,169	11%
Medical Radiation Practitioner		10	0%
Midwife	1	23	4%
Nurse	73	416	18%
Occupational Therapist		11	0%
Optometrist	2	8	25%
Osteopath		2	0%
Paramedicine			
Pharmacist	7	94	7%
Physiotherapist	3	22	14%
Podiatrist	2	12	17%
Psychologist	13	128	10%
Yet to be coded*		13	0%
Total	245	2,101	12%

Table 5: Notifications closed, by profession

Profession	SA	National	% of national
Aboriginal and Torres Strait Islander Health Practitioner		1	0%
Chinese Medicine Practitioner	1	9	11%
Chiropractor	2	17	12%
Dental Practitioner	21	145	14%
Medical Practitioner	126	1,201	10%
Medical Radiation Practitioner		8	0%
Midwife	3	24	13%
Nurse	77	514	15%
Occupational Therapist		10	0%
Optometrist	1	10	10%
Osteopath		2	0%
Paramedicine			
Pharmacist	10	97	10%
Physiotherapist	7	38	18%
Podiatrist		10	0%
Psychologist	9	131	7%
Yet to be coded*		4	0%
Total	257	2,221	12%

Note:

Tatal

* This report provides a snapshot of a point in time. Details of the notification may not have been entered into the system or were not available at that time.

At any time, there are notifications at different stages. Table 6 shows the number of open notifications at each stage of the process, as at the end of the latest quarter.

AHPRA aims to reduce the number of open notifications in a timely way. Table 7 shows the change in the number of open notifications over the latest quarter.

Table 6: Stage of open notifications at the end of the latest quarter

*This report provides a snapshot of a point in time. Details of

the notification may not have been entered into the system or

Note:

were not available at that time.

	-		
Stage	SA	National	% of national
Assessment	107	1,220	9%
Investigation	252	2,212	11%
Health assessment	13	204	6%
Performance assessment	6	57	11%
Referred to a Panel	1	36	3%
Referred to a Tribunal	45	338	13%

Total	424	4,007	10 /6
Table 7: Chang number and p		fications, k	ру

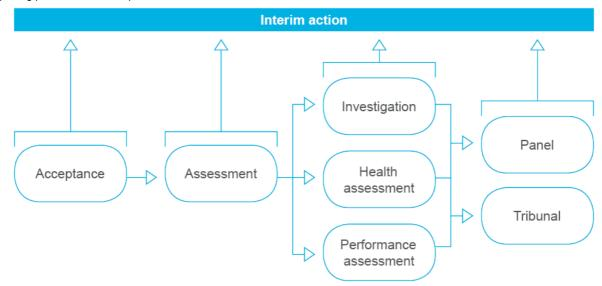
404

4 007

400/

Status	SA	National
Open at start of quarter	435	4,187
Received	245	2,101
Closed	257	2,221
Open at end of quarter	424	4,067
Change (no.)	T 11	▼120
Change (%)	▼ 3%	▼3%

Note: Where a practitioner changes their PPP during the reporting period, this is not reported as a closure.



Interim actions

Notifications identify concerns about a practitioner. From the time that we first receive a notification, we evaluate the types and magnitude of risks that a practitioner might pose to the public. This has a significant influence on how we manage the notification.

If a notification discloses a serious risk to the public, National Boards have the power to take interim action (this is known as immediate action in the National Law). They follow the principles of procedural fairness by informing the health practitioner, who has the opportunity to make submissions to the National Board.

Nevertheless, these interim actions can occur with or without the cooperation of the health practitioner. They can take place at any time once the notification has been received. They do not end the matter – they protect the public while the orderly process of managing the notification continues.

As a result of an interim action, National Boards can:

- accept an undertaking by the health practitioner
- impose conditions on the health practitioner's registration
- suspend the registration of the health practitioner pending further investigation
- accept the surrender of registration by the health practitioner.

Changes to registration as a result of interim action are published to the online register of practitioners.

Table 8 shows the outcome of interim actions taken by National Boards in the latest quarter.

Table 9 shows the median time taken for such actions. Median time is the measure used to allow international comparisons.

Table 8: Interim actions taken, by outcome

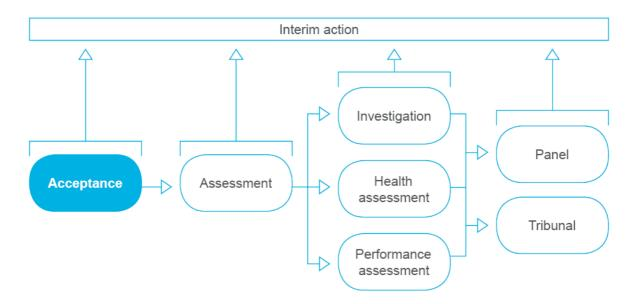
Outcome	SA	National	% of national
Board accepts undertaking by the practitioner	7	28	25%
Board imposes conditions on practitioner's registration	3	41	7%
Board suspends practitioner	3	23	13%
Practitioner surrenders registration		2	0%
Total	13	94	14%

Table 9: Interim actions taken, by time frame

Time frame	SA	National
Median days	7	7

Note:

Median time is calculated from the time that AHPRA identifies information that suggests interim action might be necessary. It ends when the National Board decides to take interim action, having first allowed the practitioner a reasonable time to show cause as to why the proposed action is or is not necessary.



Acceptance

When accepting a notification, AHPRA appraises:

- whether or not the notification relates to a person who is a health practitioner or a student registered by the Board
- whether or not the notification relates to a matter that is a ground for notification, and
- whether or not the notification could also be made to a health complaints entity.

This reflects the requirements of the National Law, and is known as a preliminary assessment.¹

Nationally, during the quarter, over 97% of these preliminary assessments were completed within the 60 days required by the National Law.

A list of the health complaints entities in each state and territory is outlined below in Table 10.

If the notification isn't about a registered health practitioner, or doesn't relate to a ground for notification, then it can't be accepted for management by AHPRA. Table 11 shows the number of notifications which were accepted, by profession, in the latest quarter.

Table 12 shows how many notifications were accepted for management by AHPRA and how many were not accepted in the latest quarter.

¹ The Health Practitioner Regulation National Law, as in force in each state and territory.

Table 10: Health complaints entities in each state and territory

State/territory	Health complaints entity
New South Wales	Health Care Complaints Commission
Australian Capital Territory	ACT Human Rights Commission
Northern Territory	Health and Community Services Complaints Commission
Queensland	Office of the Health Ombudsman
South Australia	Health and Community Services Complaints Commission
Tasmania	Health Complaints Commissioner
Victoria	Office of the Health Services Commissioner
Western Australia	Health and Disability Services Complaints Office

Table 11: Notifications considered foracceptance, by profession

	SA	National	% of national
Aboriginal and Torres Strait Islander Health Practitioner	2	3	67%
Chinese Medicine Practitioner	2	18	11%
Chiropractor	1	24	4%
Dental Practitioner	16	197	8%
Medical Practitioner	134	1,340	10%
Medical Radiation Practitioner		12	0%
Midwife	1	19	5%
Nurse	77	444	17%
Occupational Therapist		14	0%
Optometrist	2	12	17%
Osteopath		2	0%
Paramedicine			
Pharmacist	5	109	5%
Physiotherapist	3	27	11%
Podiatrist	2	14	14%
Psychologist	13	153	8%
Yet to be coded*		153	0%
Total	258	2,541	10%

Table 12: Outcome of acceptance process

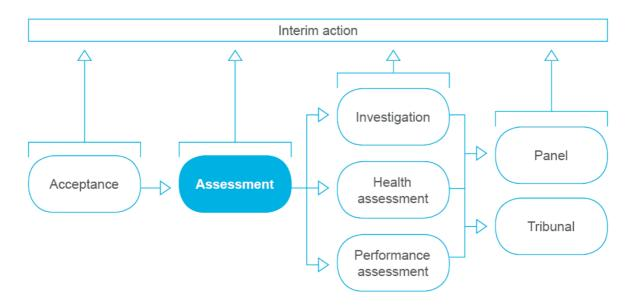
Outcome	SA	National	% of national
Accepted for management by AHPRA	243	2,022	12%
Not accepted as a notification	6	473	1%
Total	249	2,495	10%

Note:

Matters can include notifications as well as statutory offences.

Note:

This report provides a snapshot of a point in time. Details of the notification may not have been entered into the system or were not available at that time.



Assessment

AHPRA conducts an assessment to see if the concerns raised can be quickly and easily addressed. If not, it aims to make sure they are dealt with in the most effective way possible.

AHPRA may ask the person who made the notification for more information. It will usually send the health practitioner a copy of the notification and ask them to respond. This is not done if it would:

- prejudice an investigation
- place a person's safety at risk, or
- place a person at risk of intimidation.

AHPRA then passes on all relevant information to the National Board so it can make a decision about what to do. National Boards have the power to:

- take no further action
- caution the practitioner
- accept an undertaking from the practitioner
- impose conditions on the practitioner's registration
- refer the matter to another entity
- investigate the matter further
- require the practitioner to undergo a health or performance assessment
- refer the matter for hearing by a panel, or
- refer the matter for hearing by a tribunal.

Information about these potential outcomes is available at <u>www.ahpra.gov.au/Notifications/The-notifications-process/Possible-outcomes</u>.

We aim to complete assessments within 60 days, but the process can take longer if a National Board proposes to caution the practitioner, impose conditions on a practitioner's registration or accept an undertaking from a practitioner. In those circumstances, a final decision cannot be made until a practitioner has an opportunity to *show cause* as to why the National Board should or should not proceed with its proposal.

Table 13 shows the number of assessments completed, by profession.

Table 14 shows the timeliness of the completion of the assessment.

Table 15 shows the outcomes of the assessments completed.

Table 16 shows how long assessments that were open at the end of the latest quarter had been open.

Table 13: Assessments completed, by profession

Profession	SA	National	% of national
Aboriginal and Torres Strait Islander Health Practitioner			
Chinese Medicine Practitioner	1	11	9%
Chiropractor	2	15	13%
Dental Practitioner	16	122	13%
Medical Practitioner	113	1,015	11%
Medical Radiation Practitioner		6	0%
Midwife	2	21	10%
Nurse	60	432	14%
Occupational Therapist		14	0%
Optometrist	1	12	8%
Osteopath		2	0%
Paramedicine			
Pharmacist	14	84	17%
Physiotherapist	4	31	13%
Podiatrist	1	9	11%
Psychologist	11	132	8%
Yet to be coded*		6	0%
Total	225	1,912	12%

Note: *This report provides a snapshot of a point in time. Details of the notification may not have been entered into the system or were not available at that time.

Table 14: Assessments completed, by time frame

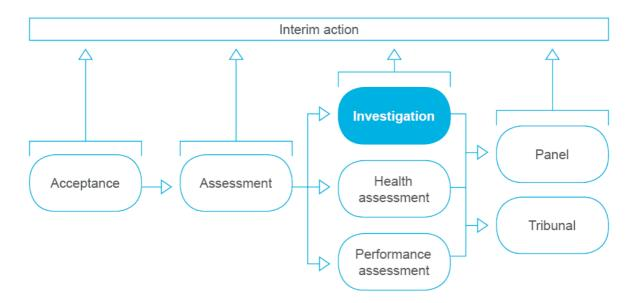
Time frame	SA	National	% of national
Completed in <u><</u> 60 days	157	1,104	14%
Completed in > 60 days but <u><</u> 90 days	39	390	10%
Completed in > 90 days	29	418	7%
Completed following a show cause process	21	182	12%
Total	225	1,912	12%

Table 15: Assessments completed, by outcome

Outcome	SA	National	% of national	
Outcome of decision to close the notification				
No further action	106	1,109	10%	
Board cautions practitioner	7	96	7%	
Board accepts undertaking by the practitioner	2	3	67%	
Board imposes conditions on practitioner's registration	7	43	16%	
Assessment to be done by health complaints entity	34	87	39%	
Other		7	0%	
Outcome of decis	ion to take the	e notification f	urther	
Investigation by AHPRA	68	498	14%	
Health or performance assessment	1	65	2%	
Referral to a panel		1	0%	
Referral to a tribunal				
Other		3	0%	
Total	225	1,912	12%	

Table 16: Assessments open at the end of the latest quarter, by time frame

Time frame	SA	National	% of national*
Open for <u><</u> 60 days	79	815	10%
Open for > 60 days but <u><</u> 90 days	13	133	10%
Open for > 90 days	6	148	4%
Subject to a show cause process	9	124	7%
Total	107	1,220	9%



Investigation

A National Board may decide to investigate a health practitioner or student if it receives a notification or for any other reason believes that:

- the practitioner or student has, or may have, an impairment
- the way the practitioner practises is, or may be, unsatisfactory
- the practitioner's conduct is, or may be, unsatisfactory.

Not every notification lodged is investigated, and not every investigation arises from a notification. A National Board has the power to initiate an investigation without a notification. It might do this when it becomes concerned about a practitioner through information that is in the public domain, or when information about a practitioner is revealed in an investigation about another practitioner.

A National Board may also conduct an investigation to ensure that a practitioner or student is complying with conditions imposed on their registration or an undertaking given by the practitioner or student to the Board.

After an investigation, a National Board may decide to:

- take no further action
- caution the practitioner
- accept an undertaking from the practitioner
- impose conditions on the practitioner's registration
- refer the matter to another entity
- require the practitioner to undergo a health or performance assessment
- refer the matter for hearing by a panel, or
- refer the matter for hearing by a tribunal.

We aim to complete investigations in under six months. But sometimes gathering the information needed to complete the investigation is complex, and the investigation takes longer. All investigations are reviewed at six, nine and 12 months to make sure that the information we are gathering is necessary to resolve the investigation.

Table 17 shows the number of the investigations completed in the latest quarter, by profession.

Table 18 shows the timeliness of those completed investigations.

Table 19 shows the outcomes of the investigations completed in the latest quarter.

Table 20 shows how long investigations that were open at the end of the latest quarter had been open.

Table 17: Investigations completed, byprofession

Profession	SA	National	% of national
Aboriginal and Torres Strait Islander Health Practitioner		1	0%
Chinese Medicine Practitioner	1	2	50%
Chiropractor	2	11	18%
Dental Practitioner	5	61	8%
Medical Practitioner	40	474	8%
Medical Radiation Practitioner		2	0%
Midwife	1	9	11%
Nurse	35	193	18%
Occupational Therapist			
Optometrist		2	0%
Osteopath			
Paramedicine			
Pharmacist	1	27	4%
Physiotherapist	6	16	38%
Podiatrist		9	0%
Psychologist	1	31	3%
Yet to be coded*		1	0%
Total	92	839	11%

Note:

*This report provides a snapshot of a point in time. Details of the notification may not have been entered into the system or were not available at that time.

Table 18: Investigations completed, by time frame

Time frame	SA	National	% of national
Completed in <u><</u> 6 months	30	277	11%
Completed in > 6 months but < 12 months	35	247	14%
Completed in > 12 months but < 18 months	19	161	12%
Completed in > 18 months	8	154	5%
Total	92	839	11%

Table 19: Investigations completed, byoutcome

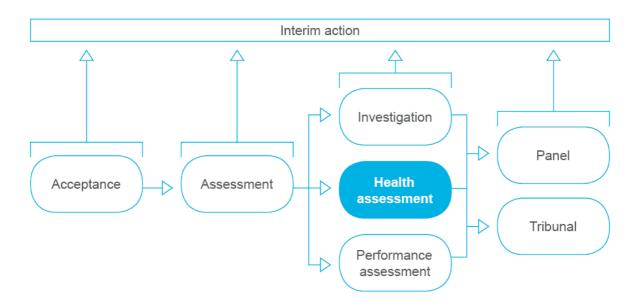
Outcome	SA	National	% of national
Outcome of de	cision to clos	e the notificat	ion
No further action	49	551	9%
Board cautions practitioner	13	87	15%
Board accepts undertaking by the practitioner	9	19	47%
Board imposes conditions on practitioner's registration	14	78	18%
Other		5	0%
Outcome of decis	ion to take the	e notification f	urther
Health or performance assessment	4	41	10%
Referral to a panel	1	16	6%
Referral to a tribunal	2	38	5%
Other		4	0%
Total	92	839	11%

Table 20: Investigations open at the end ofthe latest quarter, by time frame

Time frame	SA	National	% of national
Open for <u><</u> 6 months	140	958	15%
Open for > 6 months but < 12 months	48	578	8%
Open for > 12 months but < 18 months	33	362	9%
Open for > 18 months	31	314	10%
Total	252	2,212	11%

Note:

Interim action may be taken at any time during the notifications process, including the investigation stage, to protect the public from a practitioner who poses a serious risk to the public.



Health assessment

A National Board may require a health practitioner or student to undergo a health assessment if it believes that the practitioner or student has or may have an impairment that affects their capacity to practise.

The results of the health assessment are discussed with the health practitioner. This allows an honest discussion of any adverse findings, and ways to deal with them. It also gives the health practitioner the chance to discuss any recommendations made by the assessor.

After a health assessment, a National Board may decide to:

- take no further action
- caution the practitioner
- accept an undertaking from the practitioner
- impose conditions on the practitioner's registration
- refer the matter to another entity
- investigate the matter further
- require the practitioner to undergo a performance assessment
- refer the matter for hearing by a panel, or
- refer the matter for hearing by a tribunal.

Table 21 shows the number of health assessments completed in the latest quarter, by profession.

Table 22 shows the timeliness of those health assessments completed.

Table 23 shows the outcomes of the health assessments completed in the latest quarter.

Table 24 shows the timeliness of those health assessments open at the end of the latest quarter.

Table 21: Health assessments completed, by profession

Profession	SA	National	% of national
Aboriginal and Torres Strait Islander Health Practitioner			
Chinese Medicine Practitioner		1	0%
Chiropractor		3	0%
Dental Practitioner	1	1	100%
Medical Practitioner	4	17	24%
Medical Radiation Practitioner		2	0%
Midwife		1	0%
Nurse	7	53	13%
Occupational Therapist			
Optometrist			
Osteopath			
Paramedicine			
Pharmacist		2	0%
Physiotherapist		2	0%
Podiatrist			
Psychologist	1	6	17%
Yet to be coded*			
Total	13	88	15%

Table 23: Health assessments completed, by outcome

Outcome	SA	National	% of national
Outcome of de	cision to clos	e the notificat	ion
No further action	8	35	23%
Board cautions practitioner		1	0%
Board accepts undertaking by the practitioner			
Board imposes conditions on practitioner's registration	2	7	29%
Practitioner surrenders registration	3	34	9%
Other		1	0%
Outcome of decis	ion to take the	e notification f	urther
Investigation by AHPRA		9	0%
Referral to a panel			
Referral to a tribunal		1	0%
Other			
Total	13	88	15%

Note:

*This report provides a snapshot of a point in time. Details of the notification may not have been entered into the system or were not available at that time.

Table 22: Health assessments completed, bytime frame

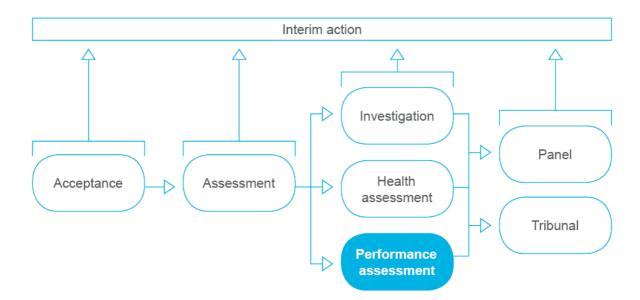
Time frame	SA	National	% of national
Completed in <u><</u> 6 months	7	35	20%
Completed in > 6 months	6	53	11%
Total	13	88	15%

Table 24: Health assessments open at the end of the latest quarter, by time frame

Time frame	SA	National	% of national
Open for <u><</u> 6 months	4	137	3%
Open for > 6 months	9	67	13%
Total	13	204	6%

Note:

Interim action may be taken at any time during the notifications process, including the health assessment stage, to protect the public from a practitioner who poses a serious risk to the public.



Performance assessment

A National Board may require a health practitioner to have a performance assessment if it believes that the way they practise is or may be unsatisfactory.

A performance assessment is an assessment of the knowledge, skill, judgement and care shown by a health practitioner in their work. It is carried out by one or more independent health practitioners who are not Board members.

The results of the performance assessment are discussed with the health practitioner. This allows an honest discussion of any adverse findings, and ways to deal with them. It also gives the health practitioner the chance to discuss any recommendations for upskilling, education, mentoring or supervision made by the assessor.

After a performance assessment, a National Board may decide to:

- take no further action
- caution the practitioner
- accept an undertaking from the practitioner
- impose conditions on the practitioner's registration
- refer the matter to another entity
- investigate the matter further
- require the practitioner to undergo a health assessment
- refer the matter for hearing by a panel, or
- refer the matter for hearing by a tribunal.

Table 25 shows the number of performance assessments completed in the latest quarter, by profession.

Table 26 shows the timeliness of those performance assessments completed.

Table 27 shows the outcomes of the performance assessments completed in the latest quarter.

Table 28 shows the timeliness of those performance assessments open at the end of the latest quarter.

Table 25: Performance assessmentscompleted, by profession

Profession	SA	National	% of national
Aboriginal and Torres Strait Islander Health Practitioner			
Chinese Medicine Practitioner			
Chiropractor			
Dental Practitioner		4	0%
Medical Practitioner	1	15	7%
Medical Radiation Practitioner			
Midwife		1	0%
Nurse	2	13	15%
Occupational Therapist			
Optometrist			
Osteopath			
Paramedicine			
Pharmacist			
Physiotherapist			
Podiatrist			
Psychologist		4	0%
Yet to be coded*			
Total	3	37	8%

Table 26: Performance assessmentscompleted, by time frame

Time frame	SA	National	% of national
Completed in <u> <</u> 6 months	2	6	33%
Completed in > 6 months	1	31	3%
Total	3	37	8%

Table 27: Performance assessmentscompleted, by outcome

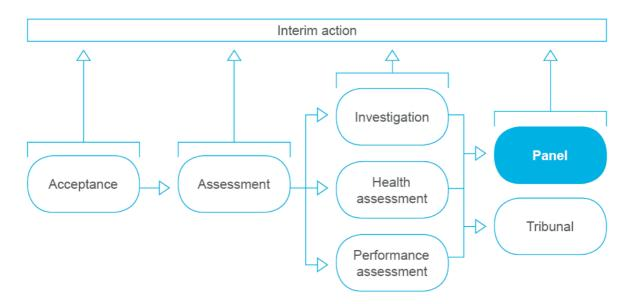
Outcome	SA	National	% of national
Outcome of de	cision to clos	e the notificat	ion
No further action	1	9	11%
Board cautions practitioner			
Board accepts undertaking by the practitioner		1	0%
Board imposes conditions on practitioner's registration	2	20	10%
Other			
Outcome of decis	ion to take the	e notification f	urther
Investigation by AHPRA		5	0%
Referral to a panel		1	0%
Referral to a tribunal			
Other		1	0%
Total	3	37	8%

Table 28: Performance assessments open at the end of the latest quarter, by time frame

Time frame	SA	National	% of national
Open for <u><</u> 6 months	4	34	12%
Open for > 6 months	2	23	9%
Total	6	57	11%

Note:

Interim action may be taken at any time during the notifications process, including the performance assessment stage, to protect the public from a practitioner who poses a serious risk to the public.



Panel hearing

A National Board can refer a matter to a health panel or a performance and professional standards panel.

A health panel is formed if a National Board believes that a health practitioner or student has, or may have, an impairment that impairs their ability to practise.

A performance and professional standards panel is formed if a National Board believes that the way a health practitioner practises is, or may be, unsatisfactory, or that the health practitioner's professional conduct is, or may be, unsatisfactory.

The data presented below encompasses data about both health panels and performance and professional standards panels.

Table 29 shows the number of panel hearings completed in the last quarter, by profession.

Table 30 shows the timeliness of the panel hearings completed in the last quarter.

Table 31 shows the outcomes of panel hearings completed in the last quarter.

Table 29: Panel hearings completed, byprofession

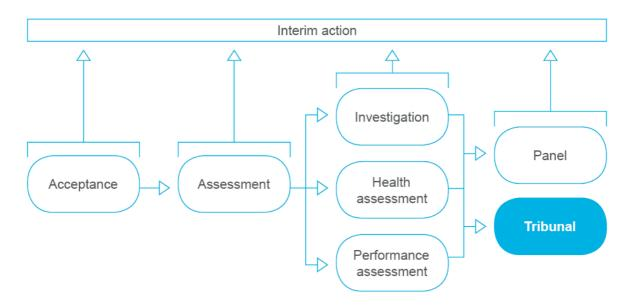
Profession	SA	National	% of national
Aboriginal and Torres Strait Islander Health Practitioner			
Chinese Medicine Practitioner			
Chiropractor			
Dental Practitioner			
Medical Practitioner		6	0%
Medical Radiation Practitioner			
Midwife			
Nurse		4	0%
Occupational Therapist			
Optometrist			
Osteopath			
Paramedicine			
Pharmacist			
Physiotherapist			
Podiatrist			
Psychologist		1	0%
Not yet coded			
Total	0	11	0%

Table 30: Panel hearings completed, by timeframe

Time frame	SA	National	% of national
Completed in ≤ 6 months		2	0%
Completed in > 6 months		9	0%
Total	0	11	0%

Table 31: Panel hearings completed, by outcome

Outcome	SA	National	% of national
Outcome of decision to close the notification			ion
No further action		1	0%
Board cautions practitioner		1	0%
Reprimand			
Practitioner surrenders registration			
Board suspends practitioner			
Board accepts undertaking by the practitioner			
Board imposes conditions on practitioner's registration		3	0%
Other			
Outcome o	f decision to t	ake the notific	ation further
Investigation by AHPRA		5	0%
Health or performance assessment			
Referral to a tribunal		1	0%
Other			
Total	0	11	0%



Tribunal hearing

A National Board can refer a matter to a tribunal for hearing. This happens only when the allegations involve the most serious unprofessional conduct, known as professional misconduct, and when a National Board believes suspension or cancellation of the practitioner's registration may be warranted.

Each state and territory has its own independent tribunal as listed in Table 32.

State/territory	Tribunal
New South Wales	Civil and Administrative Tribunal
Australian Capital Territory	Civil and Administrative Tribunal
Northern Territory	Health Professional Review Tribunal
Queensland	Civil and Administrative Tribunal
South Australia	Health Practitioners Tribunal
Tasmania	Health Practitioners Tribunal
Victoria	Civil and Administrative Tribunal
Western Australia	State Administrative Tribunal

Table 32: Tribunals in each state and territory

In the future, we plan to report on performance measures about timeframes for preparing matters for submission to a tribunal, once that decision has been made by a National Board.

Statutory offence management

It is illegal for anybody who is not a registered health practitioner to pretend to be, or to carry out clinical actions as if they were, a registered health practitioner.

It is illegal for health practitioners to advertise in certain ways, and it is illegal for anyone to incite or induce a health practitioner to act in an unprofessional way.

These sorts of offences are called 'statutory offences'. AHPRA and the National Boards take complaints about statutory offences seriously, as they are responsible for making sure that only practitioners who have the skills and qualifications to provide care are registered to practise.

Statutory offences are managed by AHPRA and Boards under a different part of the National Law to notifications. As such, statutory offences are reported separately from notifications in this report.

Table 33 shows the statutory offence matters completed in the latest quarter, by profession.

Table 34 shows the type of statutory offence matters completed during the latest quarter, by type.

Table 35 shows the outcomes of the statutory offence matters completed in the latest quarter.

Table 36 shows the number of statutory offences open at the end of the latest quarter.

Table 33: Statutory offences completed, by profession

Profession	SA	National (incl NSW)	% of national total
Aboriginal and Torres Strait Islander Health Practitioner			
Chinese Medicine Practitioner		14	0%
Chiropractor		9	0%
Dental Practitioner		15	0%
Medical Practitioner	1	42	2%
Medical Radiation Practitioner		1	0%
Midwife		1	0%
Nurse		11	0%
Occupational Therapist		11	0%
Optometrist			
Osteopath		1	0%
Paramedicine			
Pharmacist	1	6	17%
Physiotherapist		13	0%
Podiatrist			
Psychologist	2	35	6%
No Profession		10	0%
Total	4	169	2%

Note:

The designation 'No Profession' can include persons falsely claiming to be a registered health practitioner.

Table 34: Statutory offences completed, bytype

Туре	SA	National (incl NSW)	% of national
Falsely claiming to be a registered health practitioner	4	126	3%
Carrying out acts that only a registered health practitioner should do		5	0%
Breach of laws on advertising		28	0%
Directing or inciting a health practitioner to act in an unprofessional way			
Other offence		10	0%
Total	4	169	2%

Note:

Other offence can relate to offences under schedules 5 and 6 of the National Law.

Table 35: Statutory offences completed, by outcome

Outcome	SA	National (incl NSW)	% of national				
Outcome where offence not prosecuted							
Managed under advertising compliance strategy		28	0%				
Health practitioner complies with demand for action by Board		16	0%				
Referred for management as a notification		4	0%				
Board refers matter to another entity							
No action taken	3	114	3%				
Outcome where offence prosecuted							
Not guilty – acquitted							
Guilty – no conviction, not fined							
Guilty – no conviction, fined							
Guilty – conviction recorded, fined	1	7	14%				
Total	4	169	2%				

Table 36: Open statutory offences at the endof the latest quarter

Open	SA	National (incl NSW)	% of national	
Total	4	156	3%	

Monitoring and compliance management

AHPRA monitors health practitioners and students with restrictions on their registration, or whose registration has been suspended or cancelled. This helps protect the public and manage risk to patients.

Our monitoring and compliance program ensures that we know which practitioners are complying with restrictions on their registration and which are not. It also confirms that the health practitioner or student whose registration has been suspended or cancelled is not practising their profession.

Restrictions can be placed on a practitioner's registration through a number of different mechanisms, including for example as an outcome of a notification or an application for registration.

When we monitor restrictions on a health practitioner we call it a monitoring case. Each monitoring case is assigned to one of five streams as follows:

Health: The practitioner or student is being monitored because they have a physical or mental impairment, disability, condition or disorder (including substance abuse or dependence). See the AHPRA glossary.

Performance: The practitioner is being monitored to ensure they practise safely and appropriately while demonstrated deficiencies in their knowledge, skill, judgement or care in the practise of their profession are addressed.

Conduct: The practitioner is being monitored to ensure they practise safely and appropriately following consideration of their criminal history, or they have demonstrated a lesser standard of professional conduct than expected.

Suitability/eligibility: The practitioner is being monitored because they:

- do not hold an approved or substantially equivalent qualification in the profession
- lack the required competence in the English language
- do not meet the requirements for recency of practice, or
- do not fully meet the requirements of any other approved registration standard.

Prohibited practitioner/student: the person is being monitored because they have been suspended or their registration has been cancelled.

A National Board may impose restrictions on a health practitioner with a PPP of NSW. Restrictions that are monitored in a Health, Performance or Conduct stream are transferred to the Health Professional Councils Authority in NSW for ongoing monitoring. Until the transfer of the monitoring case occurs, AHPRA is accountable for the monitoring case to ensure public safety.

Suitability/eligibility stream cases about a health practitioner with a PPP of NSW, are monitored by AHPRA.

Further information about these streams in available at <u>http://www.ahpra.gov.au/Registration/Monitoring-and-compliance.aspx</u>.

Table 37 shows the monitoring cases open at the end of the latest quarter, by profession.

Table 38 shows the monitoring cases open at the end of the latest quarter, by monitoring stream.

Table 39 shows the monitoring cases open at the end of the latest quarter in the jurisdiction, by profession and stream

Table 37: Monitoring cases open at the end of the latest quarter, by profession

Profession	ACT	NSW	NT	QLD	SA	TAS	Vic	WA	No PPP	National (incl NSW)
Aboriginal and Torres Strait Islander Health Practitioner		10	4	14	2		4	29		63
Chinese Medicine Practitioner	21	548	2	122	36	2	72	67	28	898
Chiropractor		5	1	6	3		12	12		39
Dental Practitioner	3	9	3	30	15	4	39	25	1	129
Medical Practitioner	27	457	32	331	130	39	439	231	31	1,717
Medical Radiation Practitioner	2	20		35	14	4	21	10	4	110
Midwife	2	22	2	22	7	3	22	19	24	123
Nurse	23	162	20	339	197	41	339	168	27	1,316
Occupational Therapist	1	8	2	15	6	1	16	8	1	58
Optometrist		6		7	1		9	1		24
Osteopath		1		1			6			8
Paramedicine										0
Pharmacist	3	31	1	31	14	4	55	20	16	175
Physiotherapist	1	5	1	9	9		20	11	1	57
Podiatrist	1	1		4	2		9	3		20
Psychologist	2	19	3	33	11	2	54	26		150
Total	86	1,304	71	999	447	100	1,117	630	133	4,887

Note:

Practitioners who do not have a PPP have typically maintained their registration in Australia but are not currently in Australia.
 A monitoring case may be created as a result of the orders of a Tribunal. The person being monitored may not be registered and is being monitored to provide evidence as to whether or not they should be registered in the future.

Table 38: Number of monitoring cases open at the end of the latest quarter, by monitoring stream

Profession	SA	National (incl NSW)	% of national total
Health	64	561	11%
Performance	73	524	14%
Conduct	44	258	17%
Prohibited Practitioner / Student	45	270	17%
Suitability / Eligibility	221	3,274	7%
Total	447	4,887	9%

Table 39: Number of SA monitoring cases open at the end of the latest quarter, by monitoring stream and profession

Profession	Health	Performance	Conduct	Prohibited Practitioner / Student	Suitability / Eligibility	SA Total
Aboriginal and Torres Strait Islander Health Practitioner				1	1	2
Chinese Medicine Practitioner			1		35	36
Chiropractor			2	1		3
Dental Practitioner	2	12	1			15
Medical Practitioner	15	26	11	11	67	130
Medical Radiation Practitioner	1				13	14
Midwife	2				5	7
Nurse	37	26	22	28	84	197
Occupational Therapist	1				5	6
Optometrist		1				1
Osteopath						
Paramedicine						
Pharmacist	2	5	1	2	4	14
Physiotherapist	1	2	3	1	2	9
Podiatrist				1	1	2
Psychologist	3	1	3		4	11
Total	64	73	44	45	221	447

Australian Health Practitioner Regulation Agency

GPO Box 9958 in your capital city

www.ahpra.gov.au

Australian Capital Territory

Level 2 103-105 Northbourne Ave Turner ACT 2612

New South Wales

Level 51 680 George St Sydney NSW 2000

Northern Territory

Level 5 22 Harry Chan Ave Darwin NT 0800

Queensland

Level 18 179 Turbot St Brisbane QLD 4000

South Australia

Level 11 80 Grenfell St Adelaide SA 5000

Tasmania

Level 5 99 Bathurst St Hobart TAS 7000

Victoria

Level 8 111 Bourke St Melbourne VIC 3000

Western Australia

Level 1 541 Hay St Subiaco WA 6008

twitter.com/ahpra

facebook.com/ahpra.gov.au

Copyright

(C) Australian Health Practitioner Regulation Agency ('**AHPRA**'). These materials are copyright. Apart from any fair dealing for the purpose of private study, research, criticism or review, as permitted under the Copyright Act, no part may be reproduced without written permission.

AHPRA provides these materials for information only. Use at your own risk.